Accessories

Horizontal and Vertical Splice Plates

* Hardware suffix needed to complete part number All splice plate hardware is 3/8".

Hardware Suffix:

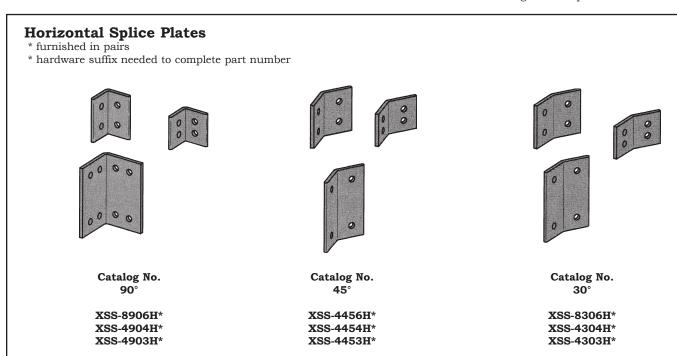
SS6 - 316SS

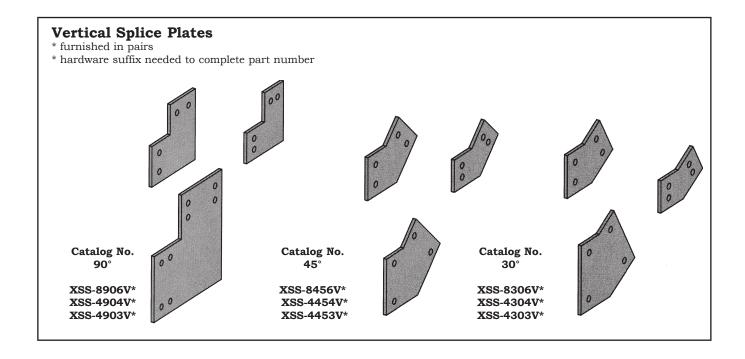
MO - Monel

SB - Silicon Bronze

FR - Fiberglass

ES6 - Fiberglass Encapsulated SS Hdw.







Ladder Drop-Out

Specially-designed Ladder Drop-Outs provide a rounded surface with adequate radius to protect cable as it exists from the tray, preventing damage to insulation.

4" radius

Cat. No. XF-1104-W

W = tray width





Barriers - (for use in straight sections)

•vinylester available BS06V-120

•furnished with #10 x 3/4" self-drilling stainless steel screws

Catalog No.	Side Rail Height
BSO6P-120	6"
BSO4P-120	4"
BSO3P-120	3"



Flexible Horizontal Barrier Kit - (for use in horizontal bend fittings)

One Kit allows up to 38" radius position of the barrier. For larger than 38" radius barrier position, two kits are required.

Catalog No.	Side Rail Height	Loading Depth 'H'
BS06P - 90HBFL	6"	4 11/16
BS04P - 90HBFL	4"	2 11/16
BS03P - 90HBFL	3"	1 3/4

Note: For Vinylester Resin, "V" must be added in place of "P"

Example: BS06V-90HBFL

Kit Contents:


1 pc — 60" Straight Barrier

4 pc — XF-9002 Barrier Strip Clip

4 pc — 3/4" Stainless Steel Pop Rivet

4 pc — #10 x 3/4" Stainless Steel Self-Drilling Screw

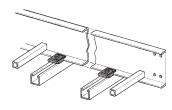
Assembly required — directions included.



Clamp/Guide - Fiberglass

Cat. No. XF-1208 - nonmetallic

- design for 3/8" hardware not included
- combination hold down clamp and guide
- •sold in pairs



Vertical Barriers BS06 P - 90 VO 24 L Radius VI or VO Angle Material Barrier Size

Resin Seal Kit

To reseal fiberglass after field modifications.



Catalog No.

8-2-Seal Pint **8-2-Seal-QT** 1 Quart

Contents: Resin, Catalyst, Stir Stick and Applicator.

All resin seal kits are Vinyl Ester Resin.

Spray Sealant

To reseal fiberglass after field modifications.

Cat. No. CLEAR-1215 12 fl. oz. spray acrylic






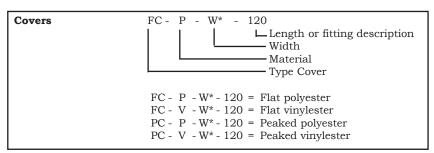
Accessories

Material Thickness: 1/8" Cover Length: 120" (10')

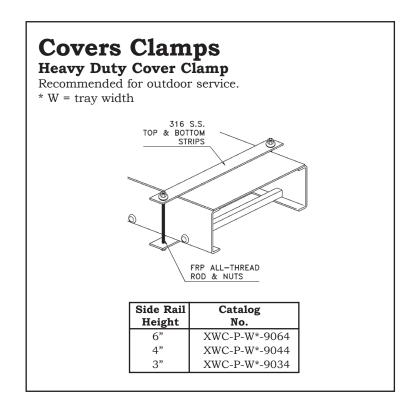
Standard Mounting Hardware: (10 each) #10 x 1/2" stainless, self drilling screws

provided with each section



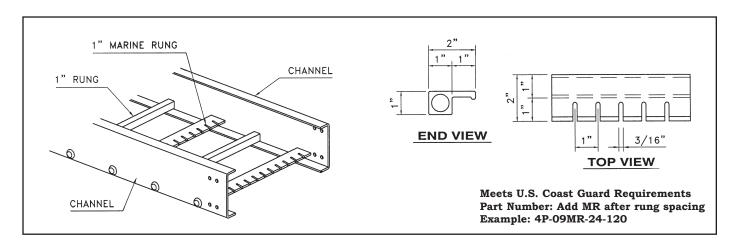


Note: Peaked covers available for straight sections only. W^{\star} - insert width of tray





Marine Rung Cable Tray



Coast Guard Acceptance Letter



LIFESAVING & FIRE SAFETY STANDARDS DIV. MARINE SAFETY & ENVIRONMENTAL PROTECTION HEADQUARTERS, UNITED STATES COAST GUARD 2100 SECOND ST, SW WASHINGTON, DC 20593-001 STAFF SYMBOL: G-MSE-4 PHONE: 202-267-1444 FAX: 202-2671069

16714/Seasafe 31 January 2001

Mr. Darrel Landry Seasafe, Inc. 209 Glaser Dr. Lafayette, LA 70508

SUBJ: USCG ACCEPTANCE OF FIBERGLASS REINFORCED PLASTIC CABLE TRAY AND STRUCTURE

Ref: (a) Your letter dated 26 July, 2000

(b) U.S. Coast Guard Policy File Memorandum on the Use of Fiber Reinforced Plastic (FRP) Gratings and Cable Trays, PFM 2-98

Dear Mr. Landry:

The Seasafe brominated-polyester based Pultruded Cable Tray and RTM Cable Tray Fittings are hereby accepted for use on Coast Guard inspected vessels. This is based on test reports submitted by Seasafe, Inc. in reference (a).

It is noted that the Fiber Reinforced Plastic Cable Tray and Fittings were tested per reference (b) and more specifically ASTM E84-95 as discussed in Southwest Research Institute projects No. 01-7520-084 a & b. The Pultruded Cable Tray and RTM Cable Tray Fittings obtained a flame spread index rating of 10 and 5 respectively and both obtained smoke developed index ratings in excess of 1000. The Pultruded Cable Tray and RTM Cable Tray Fittings meet the flame spread and fire retardant requirements as set forth in reference (b). However, the Pultruded Cable Tray and RTM Cable Tray Fittings both failed to achieve the low smoke characteristics required by reference (b).

Based on these results, the Pultruded Cable Tray and RTM Cable Tray Fittings are permitted for use on Coast Guard inspected vessels in all spaces except in accommodation, service, and control spaces. Application and installation of FRP cable tray system shall comply with the manufacturer instructions and reference (b).

We will add your Fiber Reinforced Plastic Cable Tray and Fittings to our list of accepted cable trays for use on Coast Guard inspected vessels. The list of currently approved cable trays is enclosed for your information. Please contact us at any time if you have questions or need further information.

R. L. Markle

Chief, Lifesaving and Fire Safety Standards Division

Office of Design and Engineering Standards

Encl: List of USCG Accepted Cable Trays

